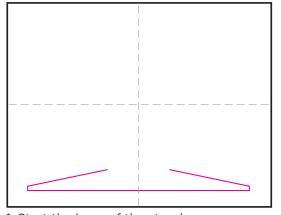
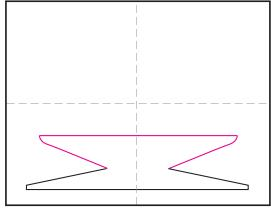
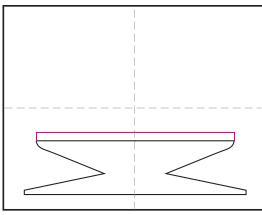
## Draw Kwanzaa Candles



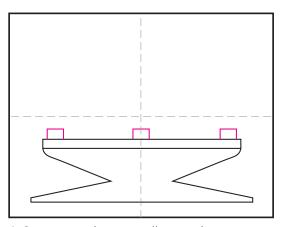
1. Start the base of the stand.



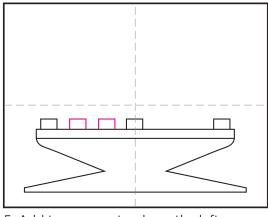
2. Add the top of the stand.



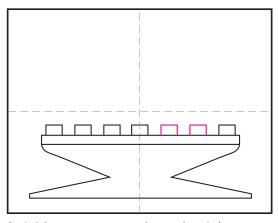
3. Draw a band across the top.



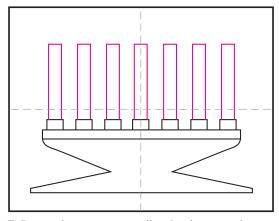
4. Space out three candle stands.



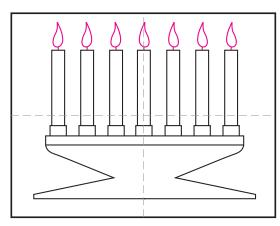
5. Add two more stands on the left.



6. Add two more stands on the right.



7. Draw the seven candles in the stands.



8. Finish with wicks and flames.



9. Trace with a marker and color.

## Draw Kwanzaa Candles

