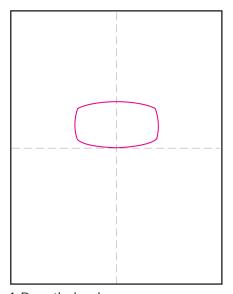
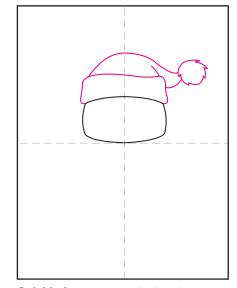
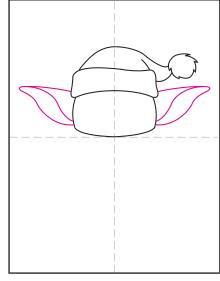
How to Draw Santa Baby Yoda



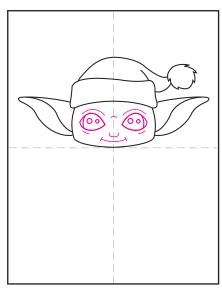
1. Draw the head.



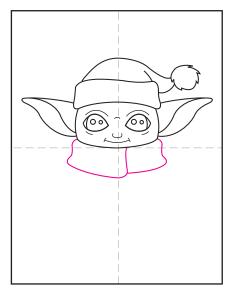
2. Add a hat on top of the head.



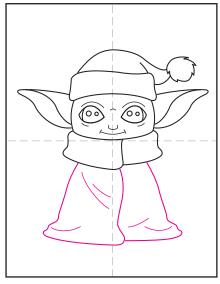
3. Draw two matching ears.



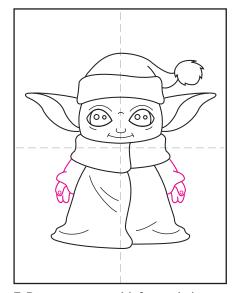
4. Add the eyes, nose and mouth.




5. Draw the collar of the coat.




6. Add the robe, leaving space for the arms.



7. Draw two arms with fingers below.



8. Add a space background.



9. Trace with a marker and color.

Santa Baby Yoda

