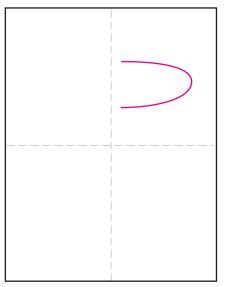
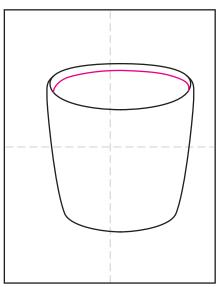
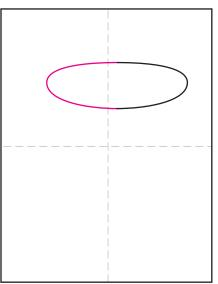
How to Draw Hot Chocolate



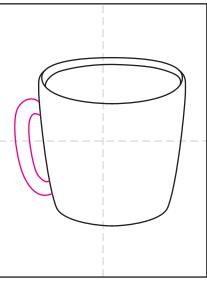
1. Draw half a oval, a bit to the right.



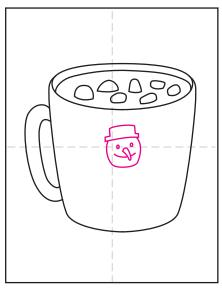
4. Add a edge inside for the cocoa.




2. Complete the oval as shown.



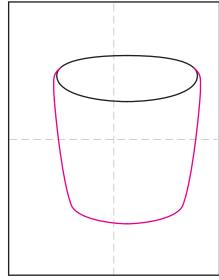
5. Draw the handle on the left.



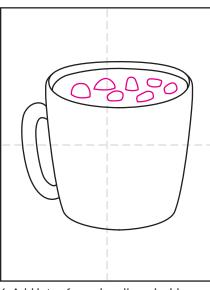
7. Start the snowman on the side.



8. Finish the snowman, and table line.



3. Draw the base of the cup below.



6. Add lots of marshmallows inside.



9. Trace with a marker and color.

Hot Chocolate

