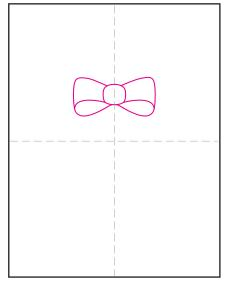
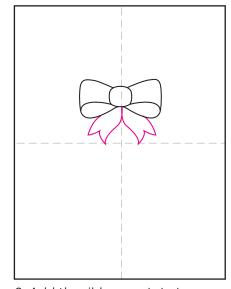
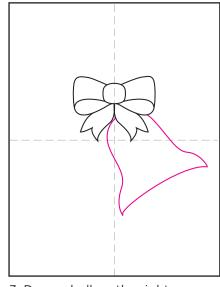
Draw a Bell



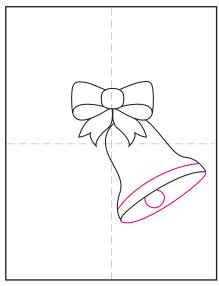
1. Start with a symmetrical bow.



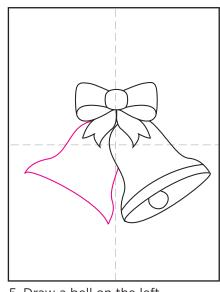
2. Add the ribbon ends below.



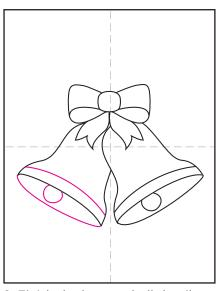
3. Draw a bell on the right.



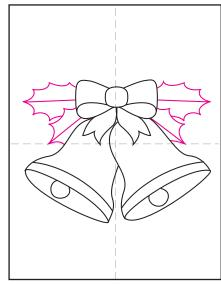
4. Finish the bottom bell details.



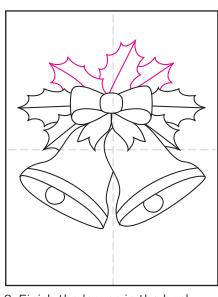
5. Draw a bell on the left.



6. Finish the bottom bell details.



7. Start the leaves in the back.



8. Finish the leaves in the back.



9. Trace with a marker and color.

Bells

