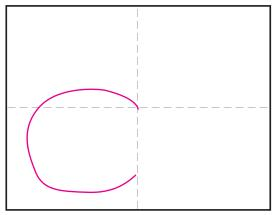
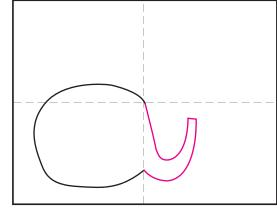
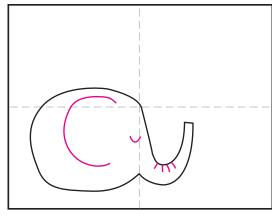
Easy Valentine Drawing



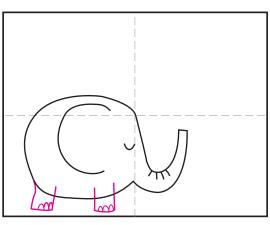
1. Draw a large C shape.



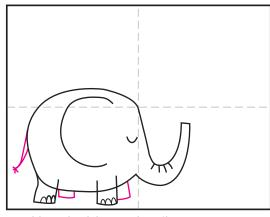
2. Attach a simple trunk.




3. Add the ears, eye and wrinkle.




4. Draw two legs.




5. Add two back legs and a tail.




6. Draw three large hearts.



7. Fill in with two more hearts.



8. Erase the lines inside the legs.



9. Trace with a marker and color.

© artprojectsforkids.or

Easy Valentine Drawing

