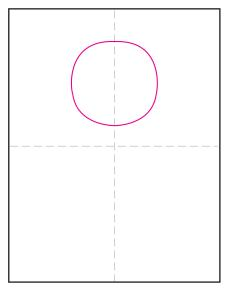
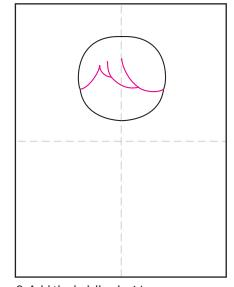

How to Draw Mrs. Claus




1. Draw a circle.



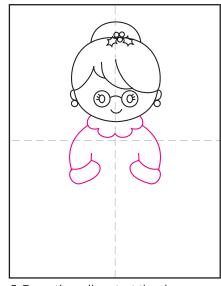
2. Add the hairline inside.




3. Draw the face and glasses.



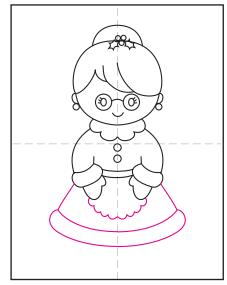
4. Add ears and holly decoration.



5. Draw the collar, start the sleeves.



6. Add mittens, belt and buttons.



7. Draw the skirt and apron.



8. Add two shoes and a snow line.



9. Trace with a marker and color.

Mrs. Claus



@ srtnroioctefo