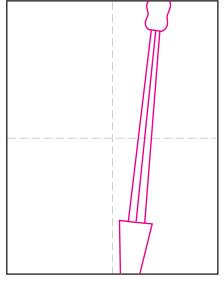
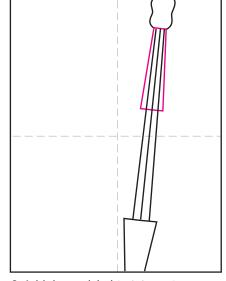
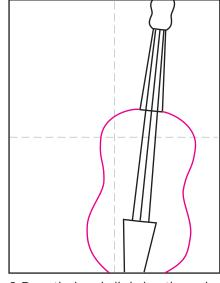
## How to Draw like Romare Beardon



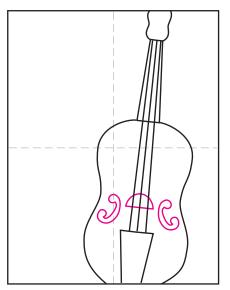
1. Draw double bass strings at an angle.



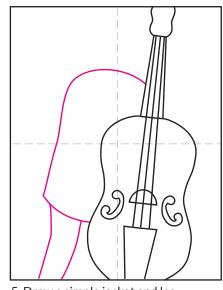
2. Add the neck behind the strings.



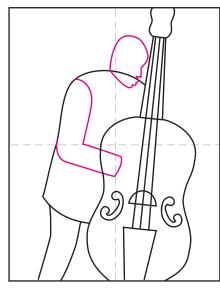
3. Draw the bass belly below the neck.



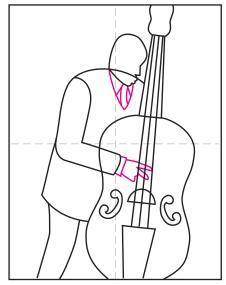
4. Add the holes and bridge.



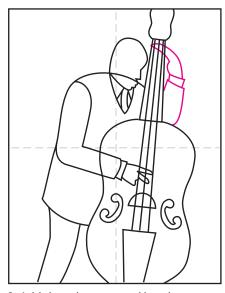
5. Draw a simple jacket and leg.



6. Add outline of a head and arm.



7. Draw a hand and collar on jacket.



8. Add the other arm and hand.



9. Trace with a marker and color.

## Draw like Romare Beardon

