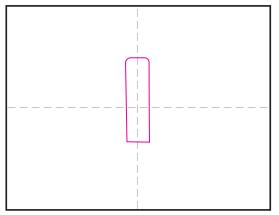
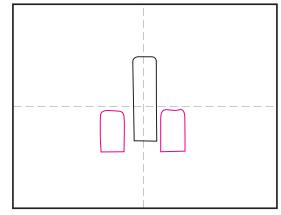
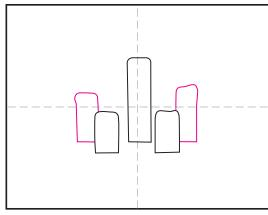
## Draw Christmas Candles



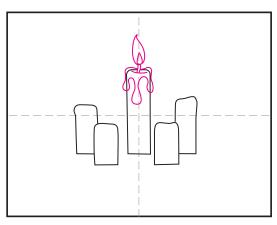
1. Draw the large center candle.



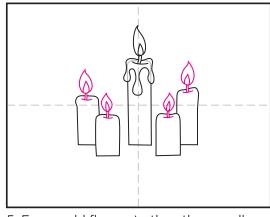
2. Add two medium side candles.



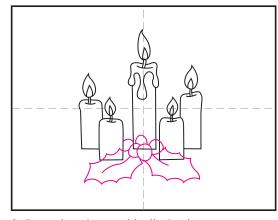
3. Draw two more behind the first two.



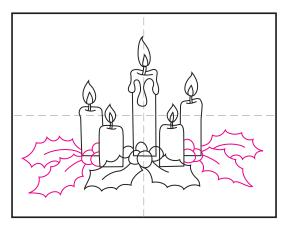
4. Add wax and flame to the center candle.



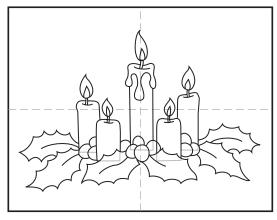
5. Erase, add flames to the other candles.



6. Draw berries and holly in the center.



7. Add more holly and berries on the sides.



8. Erase the candle bottoms as shown.



9. Trace with a marker and color.

## Christmas Candles

