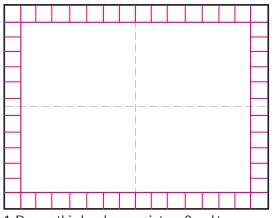
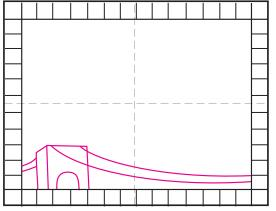
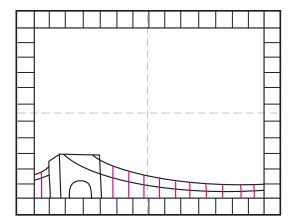
## Draw Cassie from Tar Beach



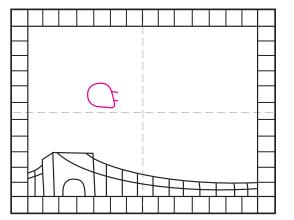
1. Draw a thin border, or print pg. 3 and trace.




2. Start the simple bridge lines on the bottom.



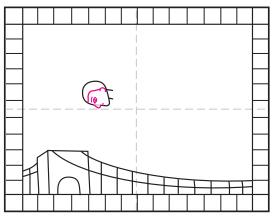
3. Add vertical lines to finish the bridge.



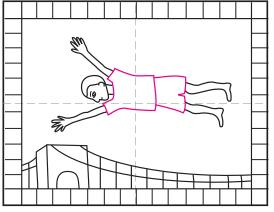
4. Draw a simple head shape and neck.



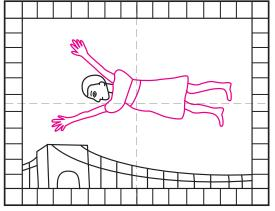
7. Finish with the braids and bow.



5. Add a nose and very simple features.



8. Want to draw yourself instead? Here is what a shirt and shorts might look like. Add your hair.



6. Draw the dress and add arms and legs.



9. Trace with a marker and color. Leave spots for lots of stars in the sky.

Cassie from Tar Beach

