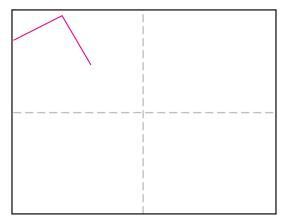
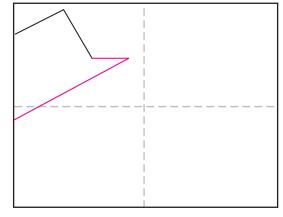
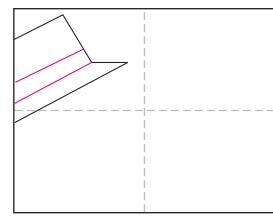
## Draw an Easy Snowman



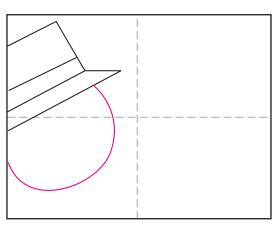
1. Start the angled hat as shown.



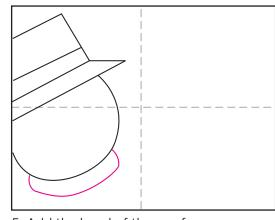
2. Finish with a brim.



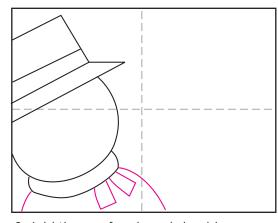
3. Add a band to the hat.



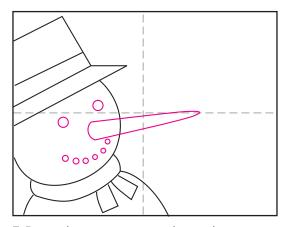
4. Draw the circle head below the hat.



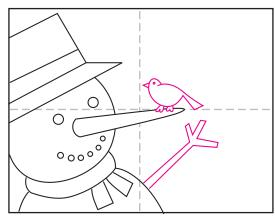
5. Add the band of the scarf.




6. Add the scarf ends and shoulders.



7. Draw the eyes, nose and mouth.



8. Finish with arm and bird.



9. Trace with a marker and color.

Easy Snowman

