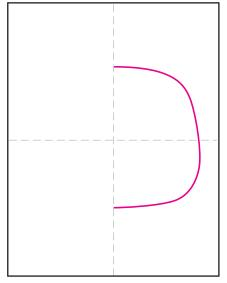
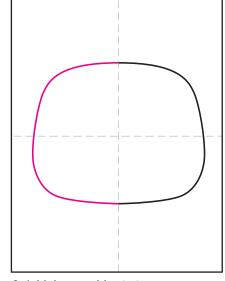
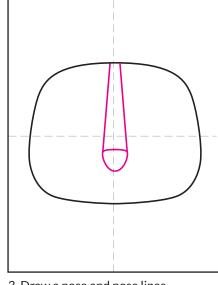
## Draw a Tiger in a Sweater



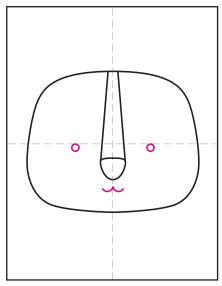
1. Draw one half of the head.



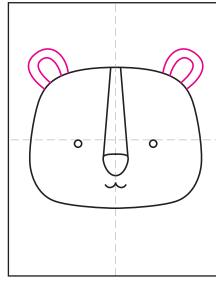
2. Add the matching half.




3. Draw a nose and nose lines.



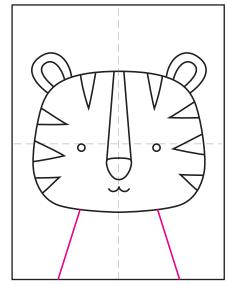
4. Add two small eyes and a mouth.




5. Draw two ears on top of the head.



6. Add triangles around the face edge.



7. Draw two lines for shoulders.



8. Fill in the body with lots of patterns.



9. Trace, add texture lines, and color.

## Tiger in a Sweater

