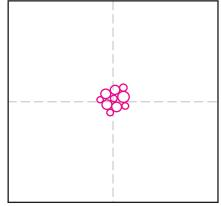
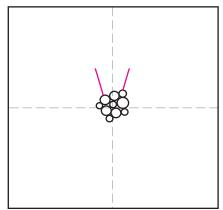
How to Draw a Poinsettia

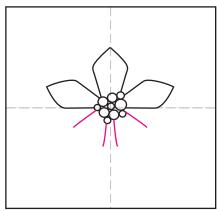




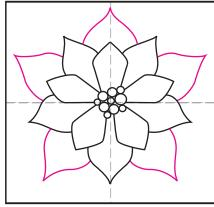
1. Make fold lines. Draw 10 circles.



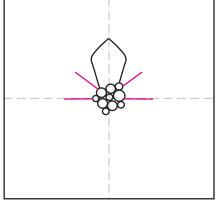
3. Finish petal top.



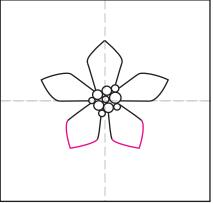
6. Draw four petal sides.



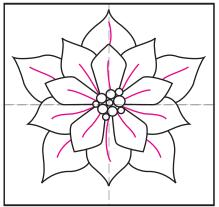
9. Draw 5 more petals, in between.



4. Draw four petal sides.

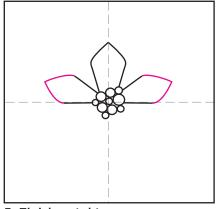


7. Finish petal tops.

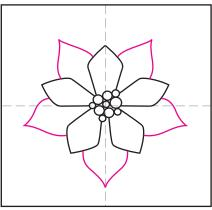


10. Draw center lines in all petals.

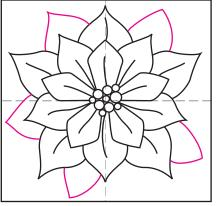
2. Draw two petal sides.



5. Finish petal tops.



8. Draw 5 petals, in between.



11. Add flower leaves.