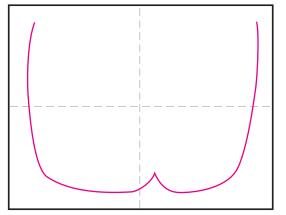
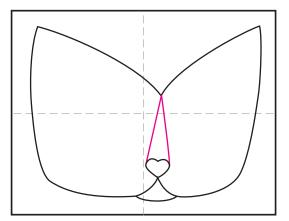
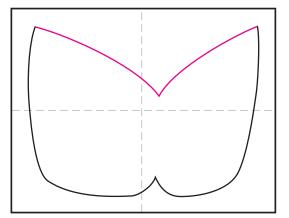
Paul Klee Cat



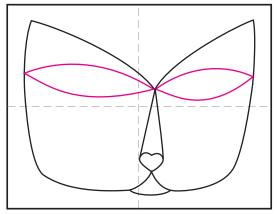
1. Draw a large, kind of W shape.



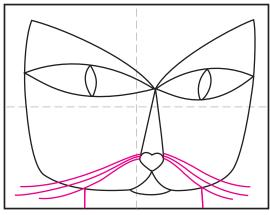
4. Connect the nose to the top of the head.



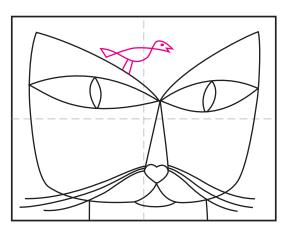
2. Connect the top with a V shape.



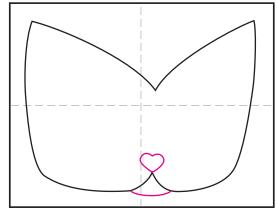
5. Draw two large eyes that touch each other.



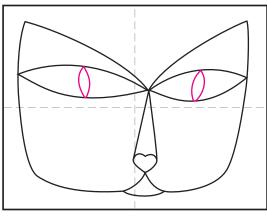
7. Draw the neck and whiskers from the nose.




8. Add a small bird on top of the head.



3. Add a heart nose and small chin.



6. Add the small slit eye shapes inside.



9. Trace with a marker and color.

Paul Klee Cat

