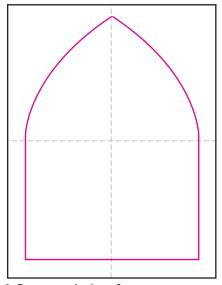
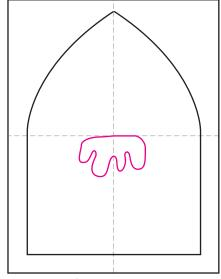
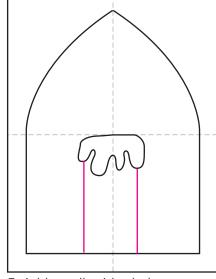
## Draw a Candle



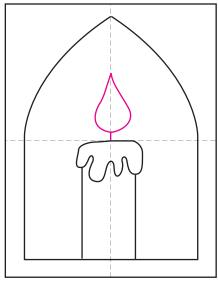
1. Draw a window frame.



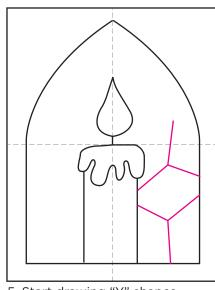
2. Draw melting wax.



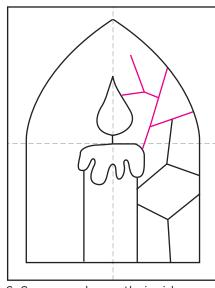
3. Add candle sides below.



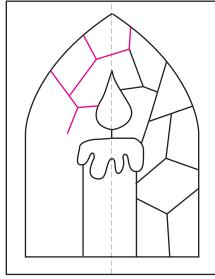
4. Draw a large flame above.



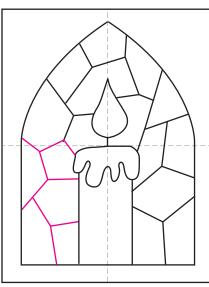
5. Start drawing "Y" shapes.



6. Some can be on their sides.



7. Continue making more "Y"s.



8. Make sure all are closed spaces.



9. Trace with marker and color.

## Candle

